Alkerden Heights.



Welcome to Alkerden Heights

Alkerden Heights is part of a vibrant new community that's flourishing at Ebbsfleet Garden City.

Nestled close to the Thames Estuary and the maritime town of Gravesend, Alkerden Heights sits just outside the M25 and the ULEZ boundary. These stylish new homes have access to plenty of outdoor space and local amenities and are within easy reach of central London.

You're well connected by road and rail at Alkerden Heights. Swanscombe Station and Ebbsfleet International Station are both just over a 20-minute walk, the M25 is an 11-minute drive and the Dartford crossing is a 15-minute drive.



We have 36 homes for sale at Alkerden Heights on a shared ownership basis, which makes buying in this brilliant location more affordable. These spacious, well-designed homes include 3 three-bed house, 2 one-bed apartment and 31 two-bed apartments. So, whether you're buying alone, as a couple or as a family, there's a place for you here.

Green spaces to explore

At Alkerden Heights, it's easy to enjoy the outdoors

with several lakes, country parks and nature reserves close at hand. Swanscombe Park and playground and the Skull Site National Nature Reserve are both just an 11-minute walk and Swanscombe Heritage Park is a 16-minute walk. Also nearby is the majestic Platinum Jubilee Lakeside Park (a 12-minute walk) and Castle Hill Lakes (a 14-minute walk). And, if you hop in the car, you can be at Beacon Wood Country Park, Darenth Country Park and Bluewater's parks and lakes in around 10 minutes, and on the beach at Southend-on-Sea or Margate in around an hour.

Eating, drinking and making merry

There are two welcoming local pubs - The Sun and The Rising Sun - less than a 15-minute walk from Alkerden Heights. And, for a wider choice of cafes, restaurants and bars, Gravesend is only a 13-minute drive away and offers everything from Latin American cuisine at Rico Sabor to old-school fish and chips at Reliance Fish Restaurant. Another option for getting together with friends is Bluewater. Just a 10-minute drive away, it offers over 60 places to eat and drink, including Carluccio's, Bill's and Wagamama.





Feeling good

Keeping fit and well is easy at Alkerden
Heights. You're just a 15-minute walk or
4-minute cycle from Swanscombe Leisure
Centre, which boasts a pool, gym and fitness
classes. Castle Hill tennis court is a 5-minute
walk away and The Pavilion Community Sports
and Social Club is a 6-minute cycle away.
Broomfield Park, a 5-minute cycle away, has
sports pitches, and you can be at Cyclopark
in 18 minutes by bike and Mid Kent Golf Club
in 10 minutes by car.



Bluewater also, of course, offers exceptional shopping opportunities with hundreds of designer names and high street shops, including Calvin Klein, John Lewis, Zara and Waitrose. Closer to home, there are several convenience stores in Swanscombe, including a Co-op a 5-minute drive away. There's also a Sainsbury's a 7-minute drive away and an Asda an 11-minute drive away.



Great local schools

For families with children, there are plenty of well-regarded schools within walking distance. Cherry Orchard Primary Academy, for example, has an Outstanding Ofsted rating and is just a 9-minute walk from Alkerden Heights. And, for older students, Ebbsfleet Academy and sixth form is a 12-minute walk away and has a good Ofsted rating. There are also several further education colleges in the area, and the Medway Campus of the University of Kent is around a 20-minute drive.

A flourishing community

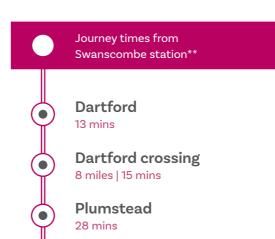
Other facilities in the local area include Swanscombe Health Clinic, a chemist, a Post Office and a veterinary surgery. And there are plans for creating more local facilities at Ebbsfleet Garden City.

f 8





Swanscombe Station - 1.3 miles 6-min drive | 6-min cycle 23-min walk

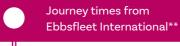


Greenwich

London Bridge 52 mins

Blackfriars

Ebbsfleet International Station - 1.6 miles 5-min drive | 6-min cycle | 21-min walk



Stratford International 11 mins

St Pancras International



By car

With the M25 an 11-minute drive and the Dartford crossing a 15-minute drive, you're well placed for getting into London and out to the surrounding areas.

Journey times from Alkerden Heights*

Gravesend

4 miles | 13 mins

Dartford crossing

8 miles | 15 mins

Aylesford 16 miles | 24 mins

Greenwich
17 miles | 27 mins

Maidstone
19 miles | 29 mins

Royal Tunbridge Wells
32 miles | 40 mins

Croydon

26 miles | 51 mins

South-end-on-Sea 33 miles | 56 mins

Folkestone
50 miles | 56 mins

Margate

55 miles | 1hr 4 mins

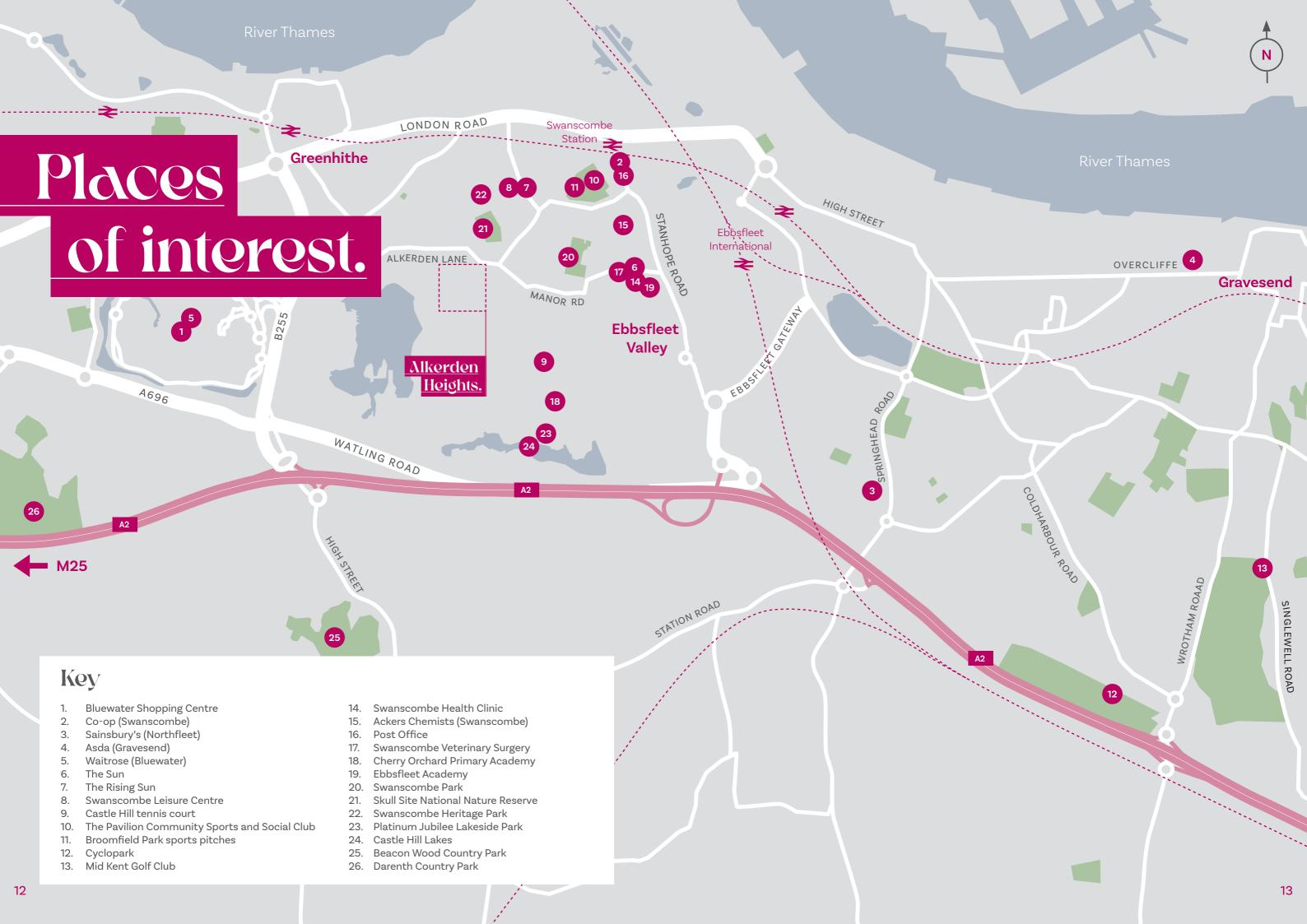




You can reach **Gatwick Airport** and **London City Airport** from Alkerden in just over 40 minutes.

Sources: *google.com/maps. Times shown are approximate and subject to traffic.

 $\hbox{\it **} the trainline.com. Times shown are for one of the fastest travel times - average journeys may be longer.}$



Specification.

mputer Generated Image

KITCHEN

- Haze kitchen units
- Classic marble-style worktop with upstand
- Glass splashback behind hob
- Zanussi oven, hob (gas to houses and induction to apartments), extractor, fridge freezer and washing machine

BATHROOM

- White Roca Contessa bath
- White Roca toilet and sink
- Chrome toilet roll holder
- 400mm x 600mm mirror
- Grey ceramic wall tiles, including basin splashback

FLOORING

- Abingdon carpet in bedrooms*
- Amtico First in Smoked Grey Oak elsewhere

HEATING

- Electric heating to apartments and gas to the houses
- Heated towel rails to bathrooms

*Carpet also fitted to stairs and landing. (Houses only).







2 BED APARTMENTS

2, 5, 8







Total Floor Area 70.69m²

S = Storage | B = Boiler

* = Handed layout of plan shown above

Kitchen/Living	3.82m x 7.30m
Bedroom 1	3.15m x 3.65m
Bedroom 2	2.63m x 5.30m
Bathroom	2.07m x 2.23m



dimensions are subject to a + / - 50mm (2") tolerance. Measurements are from plans and 'as built' dimensions may vary slightly. Any dimensions shown are not

intended to be used for carpet sizes, appliances, spaces or items of furniture. These particulars do not constitute any part of an offer or contract.





S - Stora

Dimension shown are technically correct but include the inbuilt wardrobe space as well. All floor plans in this brochure are for general guidance only. All room

Total Floor Area 70.69m²

Living/Kitchen/Dining	3.82m x 7.33m
Bedroom 1	3.15m x 3.65m
Bedroom 2	2.63m x 5.30m
Bathroom	2.07m x 2.23m







Dimension shown are technically correct but include the inbuilt wardrobe space as well. All floor plans in this brochure are for general guidance only. All room dimensions are subject to a + / - 50mm (2") tolerance. Measurements are from plans and 'as built' dimensions may vary slightly. Any dimensions shown are not intended to be used for carpet sizes, appliances, spaces or items of furniture. These particulars do not constitute any part of an offer or contract.

S = Storage | B = Boiler

^{* =} Handed layout of plan shown above

The Spindle. 2 BED APARTMENTS 3, 6, 9 Block A.





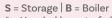
Total Floor Area 70.69m²

Living/Kitchen/Dining	3.82m x 7.33m
Bedroom 1	3.15m x 4.15m
Bedroom 2	2.63m x 5.32m
Bathroom	2.07m x 2.23m









^{* =} Handed layout of plan shown above



Dimension shown are technically correct but include the inbuilt wardrobe space as well. All floor plans in this brochure are for general guidance only. All room dimensions are subject to a + / - 50mm (2") tolerance. Measurements are from plans and 'as built' dimensions may vary slightly. Any dimensions shown are not intended to be used for carpet sizes, appliances, spaces or items of furniture. These particulars do not constitute any part of an offer or contract.

25

01634 565333

sales@mhs.org.uk

alkerdenheights.co.uk

